**Registration Steps for New Users** 







Create an account

Help

Log in to your customer portal to view and manage your policies.

Log in with email

Log in with singpass



By logging in to MySinglife Customer Portal, you agree to our <u>Terms and Conditions</u> and <u>Data</u> Protection Notice. G

CD

2

0

...



🖂 Contact us 🛛 🗙 Cancel

Let's start with some details about yo	Du
--	----

Check that the information you provide is accurate before proceeding.

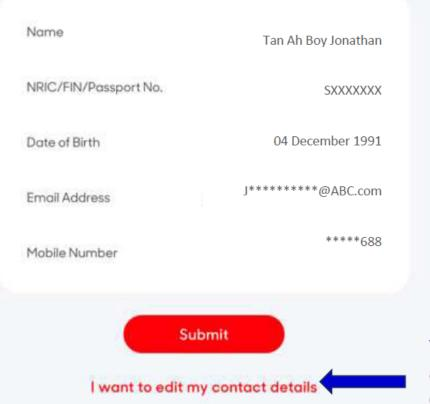
ate of Birth	
Select	曲
<u>s6Wt5e</u> C	
nter the characters shown above.	

Step 1B: You will be prompted to provide your NRIC/FIN/Passport No and your Date of Birth as per your school record. Complete the rest of the registration process as prompted.



#### Review your registration

Almost there! Check that all information is correct before submitting.



Step 1C: Your default email address will be your school email address as per your school record.

You can edit your contact details (email address and/or mobile number) by clicking on "I want to edit my contact details")

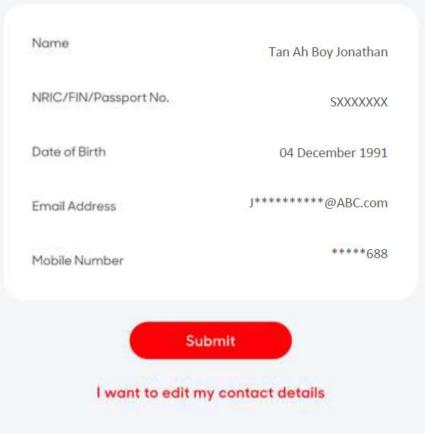


Singapore +65	t your contact details
Malaysia *60	he creation of your MySinglife account. will be made to your existing policies.
Algeria +213	
American Samoa +1	
Andorra +376	
Anaola +244	
SG +65 🗸	



#### Review your registration

Almost there! Check that all information is correct before submitting.





# You're all set! Welcome to MySinglife!

Here's what to expect next.







You'll receive an email confirmation about your account.

Click on the link sent to your
email to create a new
password.




You're now ready to log in to MySinglife! Step 1D : If you reach this page, it means that you have created your account using MySinglife Portal successfully.

You will then receive a welcome email from Singlife prompting you to activate your account by clicking on the activation link within the next 7 days.

### We're here to help

Get the support you need below.



## **New User Registration**

O Singlife

your address book.



### 🜔 Singlife

#### Verify your email address Welcome to the MySinglife Portal To complete your account activation, please confirm your email address below. Step 1E : Click on "Confirm Email Confirm Email Address Address" Alternatively, you may do so at this link: (activationLink Placeholder)?fromURI=https://phoenix-securelogin singlife com/app/UserHome This link expires in 7 days. Thank you for choosing Singlife We are committed to helping you find a better way to financial freedom! Please feel free to contact us if you have any queries. Contact Us singlife.com/contact-us Call Mondays to Fridays: 8:45am - 5:30pm (Closed on weekends and public holidays) +65 6827 9933 Singapore Life Ltd. 4 Shenton Way #01-01 SGX Centre 2, Singapore 068807 Company Reg No: 198900499K | Tel: +55 5327 9933 | singlife.com Singlife may send you email correspondence from time to time about your policy status. To ensure that our emails do not get caught in the spam filter, you are advised to add cs. In the dairolife com to

## Hello there!

Log in to your customer portal to view and manage your policies.

#### Set up security methods

Security methods help protect your account by ensuring only you have access. Set up required Password Choose a password for your account Used for access Set up Clicc

### Step 1F : You will be directed to this page to set up the security methods.

#### Click on "Set Up" to set up your password

By logging in to MySinglife Customer Portal, you agree to our Terms of Use and Privacy Policy.



## **New User Registration**



Set up password	
Paraword requirements	
<ul> <li>At least 6 characters</li> <li>A lowencase latter</li> <li>An uppercase latter</li> <li>A number</li> <li>A number</li> <li>No parts of your username</li> <li>Your password cannot be any of your last 4 passwords</li> </ul>	
-	
Confirm new password	
•	Step 1G : Click on "Next"
(	after you have set up you

